DOI: http://dx.doi.org/10.18782/2320-7051.2264

International Journal of Pure & Applied

**Bioscience** 

**ISSN: 2320 – 7051** *Int. J. Pure App. Biosci.* **4** (2): 91-102 (2016)

**Research** Article



# Factors affecting seasonal abundance of gastropods of public health importance found at Agulu Lake shorelines in Nigeria

**O.O. Ikpeze\* and M.E. Obikwelu** 

Department of Parasitology & Entomology, Nnamdi Azikiwe University, PMB 5025, Awka, Nigeria \*Corresponding Author E-mail: oo.ikpeze@unizik.edu.ng Received: 10.04.2016 | Revised: 16.04.2016 | Accepted: 18.04.2016

# ABSTRACT

Agulu Lake is one of 366 geo-referenced Schistosomiasis endemic foci in Nigeria. There is a dearth of publication on the gastropod intermediate hosts for larval stages of Schistosoma haematobium that cause urinary Schistosomiasis in Agulu. Gastropod abundance was determined by sampling eight stations on Agulu Lake shorelines from November 2012 to October 2013, using scoop net sampling and hand picking techniques, supplemented by 20 minutes manual search over aquatic plants and suspended materials in each sampled quadrat. Total abundance of gastropods encountered was 6866, which comprised Bulinus globosus 1957(28.5%), B. truncatus 1832(26.7%), B. forskalii 964(14%), Lymnaea natalensis 2089(30.4%) and Melanoides tuberculatus 24(0.4%). Mean seasonal density of gastropod/m<sup>2</sup> was  $4.81\pm3.07$  for dry season and  $3.77\pm2.63$  for rainy season while spatial density for Agulu and Nri arms of the lake were  $5.1\pm4.43$  and  $3.48\pm2.3$ , respectively. Generally, gastropod density was strongly and positively correlated with calcium ions but negatively correlated with water transparency, depth, dissolved oxygen and pH. However, water temperature showed little influence on gastropod abundance. Further work on molecular identification of the gastropods and their Schistosome infectivity status is needed because of human-water-contact activities in Agulu Lake and its environs.

Keywords: Agulu Lake, water parameters, Gastropod density, Schistosomiasis

# **INTRODUCTION**

Schistosomiasis is a parasitic infection that is endemic in 76 countries of the world<sup>1</sup>, and second to malaria in terms of socio – economic and public health significance particularly in 44 endemic countries in Africa including Nigeria<sup>2</sup> where large populations of children are infected by the age of fifteen<sup>3,4</sup>. Gastropods have diverse habitats in freshwater, marine and terrestrial environments<sup>5</sup>. It has been stated that without snails there can be no Schistosomiasis and because Schistosome transmitting snails occur in very particular ecological circumstances that are subject to rapid change in an increasingly human – dominated world, understanding the future of this neglected yet persistent human diseases require experiences on how snail species are being affected by global changes in climate, increased pollution of aquatic habitats, continued transport of exotic and invasive species, construction of dams and irrigation systems, mass movement of humans and changes in human population density and standard of living<sup>6</sup>.

**Cite this article:** Ikpeze, O.O. and Obikwelu, M.E., Factors affecting seasonal abundance of gastropods of public health importance found at Agulu Lake shorelines in Nigeria, *Int. J. Pure App. Biosci.* **4(2):** 91-102 (2016). doi: http://dx.doi.org/10.18782/2320-7051.2264

ISSN: 2320 - 7051

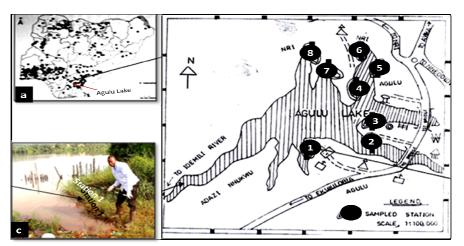
Human interventions in developing water systems have affected ecology of aquatic environments creating favorable conditions for aquatic fauna, and have greatly increased the gastropods and trematode prevalence of infections in several countries<sup>7</sup>. Parasitic trematodes and their gastropod intermediate hosts are integral parts of the freshwater ecosystem in which their distributions appear to be focalized. Bulinus, Biomphalaria and Onchomelania species have been associated with specific Schistosome parasites of man. Genus Bulinus host Schistosoma haematobium and S. intercalatum while Biomphalaria and Onchomelania species transmit S. mansoni and S. japonicum respectively<sup>8</sup>. Water temperature, transparency, pH, dissolve oxygen and calcium ion concentration are among water parameters known to operate in lake ecosystems<sup>9</sup>. The depth of water bodies and transparency are found to affect distribution of freshwater invertebrate dwellers. These factors combine to determine water quality and generally affect the population of freshwater gastropods<sup>10</sup>. Rainfall appears to pose the greatest influence on freshwater snails' distribution and population dynamics. In Nigeria, there are profound periods of dry and rainy seasons and gastropods are able to during unfavorable aestivate conditions especially in the temporary waters systems. The presence of freshwater gastropods suggests possibility of parasites transmission in an area. Therefore targeting the intermediate hosts remains an essential component of the integrated control strategies in a Schistosomiasis endemic area because of the cost effectiveness of other control methods, and the fact that certain waterassociated activities like washing, swimming and fishing which are essential for the transmission of the disease are not likely to

change with health education or provision of treated portable water<sup>11</sup>. The prevalence of urinary Schistosomiasis in Agulu community have been extensively studied<sup>12,13,14,15,16,17</sup> but there is dearth of information on the abundance of freshwater gastropods that are intermediate hosts of human and animal trematodes that cause urinary Schistosomiasis in the area. The aim of the present study on abundance of freshwater gastropods of public health importance in Agulu Lake area of Anambra State Nigeria was to identify the gastropods, determine their seasonal and spatial distributions and establish any relationship between their density and some water parameters of Agulu Lake shorelines.

# MATERIALS AND METHODS

Study area: Agulu (latitude 6°06'N and longitude 7°03'E) has an outstanding terrain that rises from the Niger valley in the West to a height of about 1000 feet above sea level. Agulu Lake in is one the 366 Schistosomiasis haematobium Geo-referenced endemic foci in Nigeria<sup>18</sup>. The lake is approximately 81 hectares and stretches for about 2 kilometers, and is the Head-stream of Idemili River which is tributary of the River Niger. It is bounded by three communities of Agulu, Nri, and Adazi-Nnukwu whose inhabitants utilize the lake for washing, fishing, swimming, drinking, cassava fermentation, and for isolated ritual purposes. Many commercial outfits including a National Diagnostic Centre and a University Faculty of Pharmaceutical Sciences are located in around the area.

**Sample stations and snail sampling technique:** Eight (8) sample stations were selected along the arms of Lake; 4 each on the Agulu- and Nri-arms, respectively (Figure 1).



**Fig. 1:** (a) The 366 Schistosomiasis haematobium Geo-referenced endemic foci in Nigeria [18] include Agulu Lake, (b) The 8 stations sampled for gastropods along Agulu Lake shorelines (c) Human activity at Station 1 of Agulu Lake.

#### Int. J. Pure App. Biosci. 4 (2): 91-102 (2016)

ISSN: 2320 - 7051

A quadrat of 20m<sup>2</sup> along the shoreline was delineated from each of the 8 stations and sampled for gastropods once monthly from November 2012 to October 2013 hydrologic year, using scoop net and hand picking technique for collection of snails as described by<sup>19,20,21</sup>. All snails recovered were kept in prelabeled plastic containers<sup>22</sup> which were taken to the laboratory for counting and identification<sup>5</sup>. Relative size measurements of the identified species were depicted centimeters.

Analysis and measurements of water parameters: Water samples from each station were analyzed for pH, Dissolved Oxygen (DO), and Calcium ion using standard laboratory procedures. Water temperature, transparency and depth were also recorded *in situ*.

**Statistical analysis:** Descriptive statistics were computed for all relevant data. Chi square  $(\chi^2)$ 

analysis was used to compare the association among groups for statistical significance. Correlation analysis was also used to compare relationship between gastropod density and values determined for water parameters of the lake.

## **RESULTS AND DISCUSSIONS**

Five species of fresh water gastropods namely, *Bulinus globosus, Bulinus truncatus, Bulinus forskalii, Lymnaea natalensis* and *Melanoides tuberculatus* were encountered in Agulu Lake shorelines and their comparative sizes and characteristic shapes are shown in Figure 2. Co-existence of *M. tuberculatus* with other trematode vectors like *B. globosus, B. truncatus* and *Lymnaea natalensis* has been reported in several water bodies by other workers<sup>19,23</sup>.




Fig. 2: Relative scale measurements (millimeters) of representative samples of fresh water Gastropods recovered from shorelines of Agulu Lake. (a) *Bulinus globosus*; (b) *Bulinus truncatus*; (c) *Bulinus forskalii*; (d) *Lymnaea natalensis*; (e) *Melanoides tuberculatus*.

Tables 1 showed the seasonal variations in abundance and density of the 5 species of freshwater gastropod encountered in Agulu Lake shorelines. The higher abundance of gastropods in dry season than rainy season is in agreement with the report<sup>20</sup> that snails' population expands in dry season and contracts during the rainy

season. A seasonal trend in species population with high population peak during and or shortly after the rainy season was also reported<sup>9</sup>. However, seasonal fluctuations in snails' density has been tagged to seasonal rainfall pattern and habitat volume<sup>25</sup>. *M. tuberculatus* in Agulu lake shorelines had similar pattern with other widely

# Int. J. Pure App. Biosci. 4 (2): 91-102 (2016)

ISSN: 2320 - 7051

reports<sup>26,27,28,29,30,31</sup>. documented Lower gastropod density in late wet season of July to October (Figure 3) indicated that most snail species would be washed to different places or into the lake where they died easily but L. which mostly implicated natalensis in Fasciolosis in ruminants in the area and which attached to elephant grasses, showed higher density in rainy season (Figure 4). Generally, rainfall possesses greatest effect on freshwater population dynamics<sup>11,32</sup> as heavy snails' flooding that usually accompanied rainfall aided in the dispersal of aquatic fauna including gastropods, thereby decreasing their density in the given foci. Flooding does not support high density of snail species, and low snail density during the peak rainy season has been attributed to flushing out of snails by flood waters<sup>33,34,35,36</sup>. Dry season has been associated with high rates of biological activities as well as increased frequency of snails' occurrence<sup>36</sup>. The prevailing ecological conditions during dry season is therefore regarded as being more favorable to snails than those of rainy season<sup>37</sup>.

Table 1. Seasonal variations in freshwater gastropod abundance in Agulu Lake shorelines								
Season	Bulinus	Bulinus	Bulinus	Lymnaea	Melanoides	*Abundance	‡Density	
	globosus	truncatus	forskalii	natalensis	tuberculatus			
	(n=1957)	(n=1832)	(n=964)	(n=2089)	(n=24)	(n=6866)		
	28.46%	26.68%	14.03%	30.42%	0.35 %	100%		
Dry season:								
Nov-2012	404	357	198	265	0	1224	7.65	
Dec- 2012	386	409	186	224	0	1205	7.53	
Jan-2013	276	257	22	100	0	655	4.09	
February	133	146	31	94	2	406	2.54	
March	101	113	63	78	0	355	2.22	
*Abundance	1300	1282	500	761	2	3845		
‡Density	8.12	8.01	3.13	4.76	0.0125	Mean± SD=	=4.81±3.07	
Relative %	18.90	18.67	7.28	11.08	0.03	56		
Rainy season:								
April 2013	32	99	74	109	0	314	1.96	
May	105	136	169	412	11	833	5.21	
June	217	108	83	443	7	858	5.36	
July	93	15	8	127	3	246	1.54	
August	60	17	82	51	0	210	1.31	
September	45	74	12	78	0	209	1.31	
Oct-2013	105	101	36	108	1	351	2.19	
*Abundance	657	550	464	1328	22	3021		
‡Density	4.11	3.43	2.9	8.3	0.1375	Mean± SD=3.77±2.6		
Relative %	9.56	8.01	6.75	19.34	0.32	44		

Table 1. Seasonal variations in freshwater gastropod abundance in Agulu Lake shorelines

\* Abundance = Total individuals, Density of Gastropod/m<sup>2</sup> = Abundance  $\div$  (no. of quadrats x area of each quadrat)<sup>24</sup>.

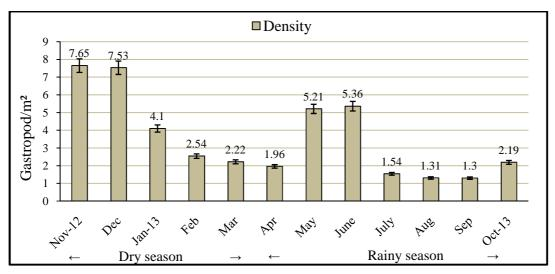


Fig. 3: Monthly\ seasonal trends in gastropod density in Agulu Lake shorelines

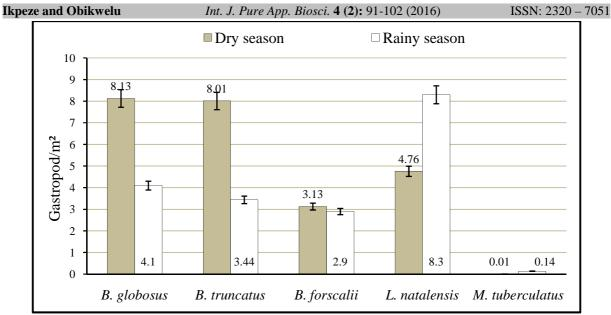


Fig. 4: Seasonal density of individual gastropod species in Agulu Lake shorelines

Table 2 showed the spatial variations in abundance of the 5 species of freshwater gastropod in Agulu Lake shorelines. B. globosus and *B. truncatus* were present at all stations against others that were absent from one or more stations. B. forskalii was not encountered at stations 1 to 5 while L. natalensis was absent from stations 6 to 8. The co-existence of the subclass Pulmonata in same foci signified they have same ecological niche but the absence of L. natalensis from two stations 6, 7 and 8 located at Nri arm of the lake could mean that the species dispersal is moving northward from Agulu arm or that limnological conditions there were not favourable for the species survival. Physa acuta was observed in Agulu Lake area where it coexisted with Bulinus species<sup>16</sup>. However we did not recover Physa species; perhaps P. acuta had gone into extinction since<sup>16</sup> also reported that only six Physa acuta were identified out of hundreds of other snails collected by them. Bulinus species were collected from sub-merged plant vegetations at the water shores, while most of the lymnaeid snails were observed attaching themselves to floating materials on the peripheral surface of water near the bank. This observation is a confirmation to the report of that freshwater lymnaeid seemed to prefer peripheral sites of water bodies<sup>24</sup>. Spatial distributions of the freshwater gastropods also differ

significantly between the stations (Figure 5).

Variations in gastropods' density at sampled stations could be linked with nature and level of human-water contact activities. Human activities like fetching of water, washing of farm tools and produce, bathing, swimming and fishing observed in Agulu Lake were also reported in River Ulasi in southern Nigeria<sup>2</sup> and in Opa Reservoir and Research Farm Pond<sup>23</sup>, where mean duration of individual contact ranged from 1 minute of washing limbs to more than 5 hours of fishing. Higher numbers of snails collected from stations 1, 2, 5, and 7 (Figure 5) were thought to be related to increased frequency of contacts due to human activities at these sites which apparently created favourable microhabitats for the gastropods<sup>38</sup>. Zones of different human activities have been referred to as shallow shocked areas where one would collect aquatic organisms<sup>39</sup>. Definitely polluted Agulu Lake is a still water body, the kind which would necessitate the establishment of snail species<sup>40</sup>. The overall low density of M. tuberculatus observed in both Agulu and Nri arms of the lake (Figure 6) could be due to their habitats at edges of river beds and stream banks where water current is high<sup>30,31,41</sup> as well as their nocturnal behavior<sup>42</sup>.

Ikpeze and Obikwelu		Int. J. Pure App. Biosci. 4 (2): 91-102 (2016)				ISSN: 2320 – 7051		
Tabl	e 2. Spatial va	riations in fr	eshwater ga	stropod abun	dance in Agulu	Lake shorelines		
Stations	Bulinus	Bulinus	Bulinus	Lymnaea	Melanoides	*Abundance	‡Density	
	globosus	truncatus	forskalii	natalensis	tuberculatus			
	(n=1957)	(n=1832)	(n=964)	(n=2089)	(n=24)	(n=6866)		
	28.5%	26.7%	14%	30.4%	0.4%	100%		
Agulu Arms:								
Station 1	481	517	0	1012	10	2020	12.63	
Station 2	413	393	0	685	6	1497	9.35	
Station 3	101	98	0	109	1	309	1.93	
Station 4	83	146	0	25	3	257	1.6	
*Abundance	1078	1154	0	1831	20	4083		
‡Density	6.74	7.21	0	11.44	0.125	Mean± SD=5.1±4.4		
Nri Arms:								
Station 5	204	314	0	258	3	779	4.87	
Station 6	110	67	109	0	0	286	1.79	
Station 7	486	216	682	0	1	1385	8.66	
Station 8	79	81	173	0	0	333	2.08	
*Abundance	879	678	964	258	4	2783		
‡Density	5.49	4.24	6.03	1.61	0.025	Mean± SI	D=3.48±2.3	

\* Abundance= Total individuals; Density (Gastropod/m<sup>2</sup>) = Abundance  $\div$  (no. of quadrats) x (area of each quadrat)<sup>24</sup>

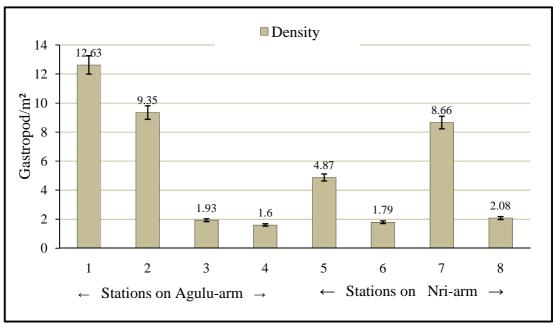
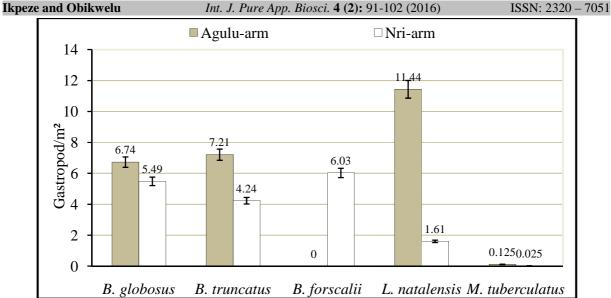
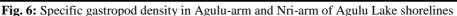


Fig. 5: Overall gastropod density at Stations in Agulu Lake shorelines





The recent attack and killing of a school pupil by a crocodile in Agulu Lake has made the lake a high risk area. The incidence had drastically reduced the frequency of human-water contacts. However, wary local farmers still plant vegetables at the banks, while fishermen and raffia-palm wine tappers who visited the lake were watchful of crocodile attack, being ignorant of potential risk of Schistosomiasis transmission. Reduced frequency of visit to the lake by children implied that prevalence of Schistosomiasis among that age-group would decrease. It had been observed that pronounced seasonal variations in temperature and rainfall in tropical systems influence other physicochemical characteristic of water bodies<sup>20,42</sup>.

Variations in some physical and chemical water parameters of sample stations in Agulu Lake shorelines thought to affect gastropod abundance such as temperature, transparency, depth; dissolved oxygen (DO), calcium ion ( $Ca^{++}$ ) and hydrogen ion (pH) concentrations are shown in Table 3 while correlation between gastropod density and these water parameters are presented in Figure 7.

Stations	Density	Temperature	Transparency	Depth	DO	Ca <sup>++</sup>	pН
	(Gastropod/m <sup>2</sup> )	°C	cm	cm	mg/L	mg/L	
1	12.62	26.6	8.4	13.1	5.4	8.5	7.5
2	9.35	27.6	10.1	14.8	5.6	8.6	7.8
3	1.93	31.0	27.1	33.6	7.1	6.5	9.4
4	1.61	30.8	24.6	28.8	6.7	4.1	9.2
5	4.87	27.2	14.5	16.8	6.6	6.7	8.4
6	1.78	25.2	24.1	26.7	6.7	4.0	9.0
7	8.66	27.7	11.7	17.8	6.2	8.3	7.5
8	2.08	25.4	24.8	36.1	6.9	5.4	9.0
Averages		27.68	18.16	23.46	6.4	6.51	8.47

Table 3: Variations in spatial gastropod density and water parameters of Agulu Lake

Water temperature range of 25.2-30.8<sup>o</sup>C obtained for Agulu Lake (Table 3) was closely related to those reported from water bodies in other endemic areas in Nigeria such as 23-33<sup>o</sup>C in Imo State<sup>20</sup> and 22-28<sup>o</sup>C for Moro Lake in Kwara State<sup>44</sup>, both in Nigeria. However, water temperature showed little influence on gastropod

density but we observed that high temperature beyond 30°C (Figure 7a) would be lethal to gastropod development. As fewer snails were encountered in hotter periods of March and April and at Stations 3 and 4 with higher temperatures.

# Copyright © April, 2016; IJPAB

ISSN: 2320 - 7051

Water transparency decreased with rains as flooding washed down suspended materials and mud soil into the Lake which brought about turbidity\mixing that led to decrease in the clearness of the lake. This kind of report had been noted by<sup>44</sup> who described lower Secchi disc value due to washing of suspended particles into Moro Lake. Transparency was also known to facilitate the penetration of sunlight to the bottom of water particularly in the littoral zone encouraging the establishment and proliferation of aquatic weeds.

Water depth varied according to habitat stations and such variations accounted for the differences in the number of snails collected from various stations. The more polluted the water is, the less transparent it becomes and such zones favour snails existence. Thus, habitats with high depth maintained minimal snail populations while those with low depth had maximum numbers of snails (Table 3). The same situation was reported at Opa Reservoir and Research Farm pond Ile-Ife, Nigeria by investigators who observed that Bulinus snails inhabit the shallow part of the water bodies<sup>45</sup>. This showed that freshwater snails only colonize the ecological shorelines of the water bodies which were regarded as the shallowest part. There was a linear relationship between transparency and water depth (Figure 7b&c), with strong negative correlation between gastropod density, in line with<sup>25</sup> who attributed seasonal fluctuations in snails' density to variations in habitats' volume and rainfall.

Variations in Dissolved oxygen (DO) with temperature observed during this research supported that DO tended to reduce with increased temperature<sup>20</sup>. Low range of DO observed in Agulu Lake was closely related to the range of 3.2-6.8mg/l reported from Moro Lake<sup>44</sup> but was far lower than 17-35mg/l reported for Light House Beach and polluted Creeks in Lagos<sup>46</sup>. However, low oxygen level has been linked to slow flowing nature of waters which could limit oxygen level<sup>47</sup>. Relatively higher DO at Stations 3 and 8 could be attributed to lesser use of these sites for microbial activities because such places were not known as refuse dumping sites neither were ritual materials found around the area which would have necessitated

serious microbial putrefaction. The lower values of DO at Stations 2, 5 and 7 were thought to be due to cumulative human activities in these areas and dumping of ritual materials. In such polluted areas, oxygen would be greatly utilized during microbial metabolic processes. There was a negative correlation between DO and gastropod density (Figure 7d) as the gastropods clustered at a range of 5.4-7mg/l, similar to 5.1-6.4mg/l at Opa Reservoir and Research Farm Pond<sup>45</sup>. suggesting that DO showed little correlation with snails' density. It had been observed that density of pulmonates increased with increasing DO while that of prosobranchs decreased<sup>21</sup>. Mostly L. natalensis but not other pulmonates were seen in the open water at Nri-arm of Agulu Lake (Figure 6) which suggested that they needed high oxygen. This exertion agrees with reports that Lymnaea snails float on water surface because they require high oxygen concentration<sup>48,49</sup>.

Calcium ion concentration in Agulu Lake was found to vary according to sampled stations and could be dependent on nature and rate of inflow of materials containing Calcium compounds from adjoining farms. Cement substances, chippings and other dusts from nearby COTAB Construction Company were also flooded into the lake and could raise its Ca<sup>++</sup> level. Calcium in Agulu Lake may be important for snails' growth, egg laying and shell building as calcium was important in shell formation and regulation of tissue permeability according to workers who also reported that  $C_9^{++}$ in freshwaters was reasonably high to support snail's survival in Jos<sup>28</sup>. More gastropods were collected from Stations 1, 2, 5 and 7 (Figure 5) where Calcium levels were high (Table 3), an indication that the Calcium level was probably up to the range for supporting snails' survivals, growth and reproduction. A strong positive correlation existed between Calcium ion concentration and gastropod density (Figure 7e).

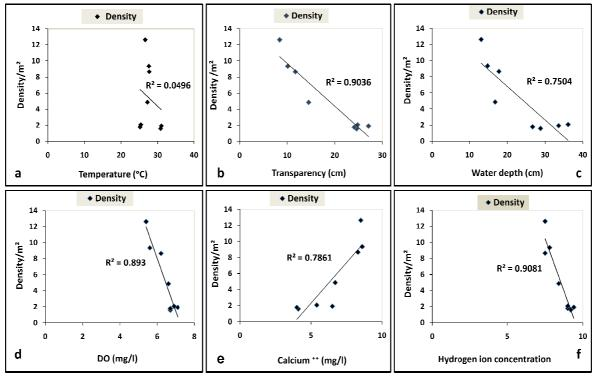
Average pH 8.47 of surface waters of sampled stations in Agulu Lake was in line with earlier reports in Agulu Lake<sup>50,51</sup> of high pH of 8.45 and 9.00, which conclusively showed that the lake witnesses an alkaline environment. Though some authors maintain that pH was

#### Int. J. Pure App. Biosci. 4 (2): 91-102 (2016)

ISSN: 2320 - 7051

rarely a factor limiting snails distribution<sup>21,51</sup>, our finding was similar to pH ranges of 6.8-7.95 and 7.0-8.0 reported from Upper Egypt<sup>22</sup> and Brazil<sup>-32</sup> respectively, as optimally normal for development of aquatic molluscs. The pH 9.01 and 9.58 for Obutu and Agbu Lakes respectively in Anambra State<sup>20</sup> indicate that lakes in this part of the country have alkaline pH. More snails

were encountered in sites with slightly alkaline pH than those with pH values above 9.0 (Table 3). A negative correlation occurred between pH and gastropod density (Figure 7f) and such condition appeared to be constant as pH range was slightly above the neutral point, and a good number of gastropods were collected from stations where pH ranges from 7.5 to 8.4.



**Fig.7:** Correlation between gastropod density and water parameters at Stations in Agulu Lake shorelines. Water temperature (a), Transparency (b), Depth (c), Dissolved oxygen (d),  $Ca^{++}$  (e), and pH (f).

#### CONCLUSIONS

This study identified 5 fresh water gastropod species and determined water parameters that influence their population abundance and distribution in Agulu Lake shorelines, the most important being rainfall and calcium ion concentration as well as human interventions. Generally, gastropod density was strongly and positively correlated with calcium ions but negatively correlated with water transparency, depth, dissolved oxygen and pH. It is recommended that further studies be carried out to investigate the extent at which each of the environmental factors would be manipulated under natural and laboratory conditions to control the population of the gastropods. Further research on the molecular phylogeny of Bulinus of Agulu Lake snails using DNA characterization will differentiate and Copyright © April, 2016; IJPAB

conclusively identify the gastropods and investigate their cercarial infection rates.

**Conflict of interests:** The authors declare that there is no conflict of interests regarding the publication of this paper.

#### REFERENCES

- 1. WHO. Report of the Scientific Working Group on Schistosomiasis. *WHO Technical Report Series*, (2005), 123. (2005).
- Okwelogu, I.S., Ikpeze, O.O., Ezeagwuna, D.A., Aribodor, D.N., Nwanya, A.V., Egbuche, C.M., Okolo, K.V. and Ozumba, N.A. Urinary Schistosomiasis among school children in Okija, Anambra State, Eastern Nigeria. Scholarly Journal of Biological Science, 1(1): 1-6 (2012).
- 3. Akinwale, O., Ajayi, M., Akande, D., Adeleke, M., Gyang, P., Adenenye, A. and

Int. J. Pure App. Biosci. 4 (2): 91-102 (2016)

ISSN: 2320 – 7051 Communications

Dike, A. Prevalence of *Schistosoma haematobium* infection in a Neglected Community, South-western Nigeria. *International Journal of Health Research*, **2(2):** 149-155 (2009).

- Ogbe, M.G. Schistosomiasis (bilharziasis): An ancient water-borne disease that occurs in some of our communities. *Zoologist*, 1: 91-104 (2002).
- Brown, D.S. Freshwater snails of Africa and their medical importance. 2<sup>nd</sup> edition *Taylor and Francis, London*, 609 (1994).
- 6. Loker, E.S. Research on the Molluscan intermediate hosts for Schistosomiasis: what are the priorities? Paper presented to scientific working group on Schistosomiasis. WHO Geneva, Switzerland. Molluscan aspect of Schistosomiasis, Loker (http:// biology as Loker@unm.edu), 13 (2005).
- Cheesbrough, M. Parasitological Tests: examination of urine for Schistosoma haematobium eggs. *In*: District Laboratory Practice in Tropical Countries, low price edition part 1, ISBN: 0521665485, Cambridge, United Kingdom: Cambridge University Press, pp. 178-309 (1998).
- Ayanda, O.I. Prevalence of snail vectors of Schistosomiasis and their infection rate in two localities within Ahmadu Bello University Zaria, Kaduna State Nigeria. *Journal of Cell and Animal Biology*, 3(4): 058-061 (2009).
- Chingwena, G., Mukaratirwa, S., Chimbari, H., Kristensen, T.K. and Madsen, H. Population dynamics and ecology of freshwater gastropods in the highveld and lowveld regions of Zimbabwe with emphasis on Schistosome and Amphistome intermediate hosts. *African Zoology*, **39(1)**: 55-62 (2004).
- Okoli, E.I and Odaibo, A.B. Urinary Schistosomiasis among school children in Ibadan, an Urban Community in Southwestern Nigeria. *Tropical Medicine and International Health*, 4(4): 308-315 (2002).
- 11. Yakubu, N., Musa, G. and Sabo, E. Y. Seasonal changes in the distribution and infection rate of Schistosome intermediate hosts in River Kubanni and its tributaries.

Bioscience Research Communications, **15(3)**: 2007-2011 (2003).

- Ekwunife, C.A., Okafor, F.C. and Nwaorgu, O.C. Ultrasonographic screening of urinary Schistosomiasis infected patients in Agulu Community, Anambra State, south-eastern, Nigeria. *International Archives of Medicine*, 2:34. Doi:10.1186/17557682-2-34 (2009).
- Ekwunife, C.A and Okafor, F.C. Schistosomiasis infection in primary schools in Agulu Town of Anambra State, Nigeria. *Animal Research International*, 1(3): 203-207 (2004).
- Emejulu, C.A., Alabaraonye, F.F., Ezenwaji, H.M. and Okafor, F.C. Investigation into the prevalence of urinary Schistosomiasis in the Agulu lake Area of Anambra State, Nigeria. *Journal of Helminthology*, 68: 119-123 (1994).
- Emejulu, C.A. Okafor, F.C. and Ezigbo, J.C. Gastropod fauna of Agulu Lake and Adjoining freshwater systems in Anambra State, Nigeria. *Journal of Aquatic Sciences*, 7: 35-38 (1992).
- Ude, E.A.G., Akinwale, O.P., Ukaga, C.N., Ajayi, M.B., Akande, D.O., Adeleke, M.A., Gyang, P.V. and Dike, A.A. Prevalence of urinary Schistosomiasis in Umuowele Village, Agulu, Anambra State, Nigeria. *International Journal of Health Research*, 2(4): 347-353 (2009).
- Ekwunife, C.A., Ozumba, N.A., and Eneanya, C.I. Studies on the biology and population parameters of Bulinus globosus and Bulinus truncatus in the laboratory. *Nigeria Journal of Parasitology*, **29**(1): 11-14 (2008).
- Ekpo, U.F., Hurliman, E., Schur, N., Oluwole, A.S., Abe, E.M., Mafa, M.A., Nebe, O. J., Isiyaku, S., Olamiju, F., Kristensen, T. K., Utzinger. J. and Penelope, V. Mapping and prediction of Schistosomiasis in Nigeria using compiled survey data and Bayesian geospatial modelling. *Geospatial Health*, 7(2): 355-366 (2013).
- 19. Idris, H.S. and Ajanusi, O.J. Snail intermediate hosts and etiology of human Schistosomiasis in Kastina State, Nigeria.

ISSN: 2320 - 7051

*Nigerian Journal of Parasitology*, **23:** 145-152 (2002).

- 20. Njoku-Tony, R.F. Effects of some physical and chemical parameters on abundance of intermediate snails of animal trematodes in Imo state, Nigeria. *Researcher*, **3(4):** 5-8 (2011).
- Ofoezie, I.E. Distribution of freshwater snails in the Man-made Oyan Reservoir, Ogun State, Nigeria. *Hydrobiologia*, **416**: 181-191 (1999).
- Mohamed, A.H., Ahmad, A.M. and Heba, M.F. Population dynamics of freshwater snails (Mollusca: Gastropoda) at Qena Governorate, Upper Egypt. *Acad. J. Biolog. Sci.*, 3(1): 11-22 (2011).
- Owojori, O.J., Asaolu, S.O. and Ofoezie, I.E. Ecology of freshwater snails in Opa Reservoir and Research Farm Ponds at Obafemi Awolowo University Ile-Ife, Nigeria. *Journal of Applied Sciences*, 6(15): 3004-3015 (2006a).
- 24. Okafor, F.C. and Ngang, I. Freshwater snails of Niger-Cem Nkalagu, Eastern Nigeria: Observations on some demographic aspects of the Schistosome transmitting Bulinids. *Animal Research International*, **1**(2): 120-124 (2004).
- 25. Ekpo, U.F. and Mafiana, C.F. Epidemiological studies of urinary Schistosomiasis in Ogun State, Nigeria: Identification of high communities. Nigerian Journal of Parasitology, 25: 111-119 (2004).
- Omudu, E.D. and Iyough, A. Ecological studies of the gastropod fauna of some minor tributaries of River Benue in Makurdi, Nigeria. *Animal Research International*, 2(2): 306-310 (2005).
- 27. Okafor, F.C. Distribution of freshwater gastropods in the Lower River Niger and Cross River basins of South-eastern Nigeria with reference to their trematodes infections. *Beitr. Trop. Landwirch Veterinaries*, **28(2):** 207-216 (1990).
- 28. Agi, P.I. and Okwuosa, V.N. Aspect of water quality of freshwater systems habouring snail vectors of Schistosome parasites in Jos, Nigeria. *Journal of Aquatic Sciences*, **16**:3-17 (2001).

- Oguoma, V.M., Ugorji, N.D., Okolo, K.V., Mbanefo, E.C. and Umeh, J.M. Aquatic snails' species of two adjoining rivers in Owerri, Imo State, South eastern Nigeria. *Animal Research International*, 7(1): 1125-1128 (2010).
- Duggan, I.C. First record of a wild population of the tropical snail *Melanoides tuberculatus* in New Zealand natural waters. *New Zealand Journal of Marine and Freshwater Research*, 36: 825-829 (2002).
- Pointier, J.P., Samadi, S., Jame, P. and Delay, B. Introduction and spread of *Thiara* granifera (Lamarck, 1822) in Martinique, French West Indies. *Biodiversity and Conservation*, 7: 1277-1290 (1998).
- Barbosa, F.S and Barbosa, C.S. The bioecology of snail vector for Schistosomiasis in Brazil. *Cad. Saude publ. Rio de Janeiro*, 10(2): 200-209 (1994).
- Appleton, C.C.. Review Literature on biotic factors that influence the distribution and life cycles of bilharziasis intermediate host snails. *Malacol. Rev.* 11:1-25 (1978).
- 34. Woodhouse, M.E.J. and Chandiwana, S.K. Spatial and temporal heterogeneity in the population dynamics of *Bulinus globosus* and *Biomphalaria pfeifferi* and in the epidemiology of their infection with Schistosomiasis. *Parasitology*, **98**: 21-34 (1989).
- 35. Belot, J., Geerts, S. and Diouf, M. Observation on the population dynamics of snail hosts for Schistosomiasis in the delta of Senegal River basin. *Journal of Molluscan Studies*, **59**: 7-13 (1993).
- Ndifon, G.T. and Ukoli, F.M.A. Ecology of freshwater snails in south-western Nigeria: Distribution and Habitat preferences. *Hydrobiologia*, **171**: 231-253 (1989).
- Badger-Emeka, L.I. Studies on seasonal variation in the gut contents of snail intermediate hosts of Schistosomes in Kano State of Nigeria. *Nigerian Journal of Parasitology*, 27: 49-53 (2006).
- Madsen, H. Food selection by freshwater snails in Gezira irrigation canals, Sudan. *Hydrobiologia*, 228: 203-217 (1992a).

## Copyright © April, 2016; IJPAB

# Int. J. Pure App. Biosci. 4 (2): 91-102 (2016)

39. Odum, E.P. Fundamentals of Ecology. 3<sup>rd</sup> Edition, Saunders Company. 574 pp (1971).

Ikpeze and Obikwelu

- 40. Wilcocks, C. and Manson-Bar, P.E.C. Trematodes infections; Schistosomiasis. In: The English Language Book Society and Bailliere Tindall (eds.), Manson's Tropical Diseases. Henrietta, London: Whitefriars Press Limited, London and Tonbridge, pp. 285-311 (1972).
- 41. Pointier, J.P., Incani, R.N., Balzan, C. Chrosciechowski, P. Inversion of the rivers of the littoral central region of Venezuela by Thiara granifera and Melanoides tuberculatus (Mollusca: Prosobranchia: Thiaridae) and the absence of Biomphalaria grabrata, snail host of Schistosoma mansoni. The Nautilus, 124-128 (1994).
- 42. Livshit, G. and Fischlson, L. Biology and reproduction of the freshwater snail Melanoides tuberculatus (Gastropoda: Prosobranchia) in Israel. Israel Journal of Zoology, 32: 21-35 (1983).
- 43. Akin-Oriola, G.A. On the phytoplankton of Awba reservoir, Ibadan, Nigeria. Revista de Biologia Tropical, 51(1) (2003).
- 44. Mustapha, M.K. and Omotosho, J.S. An assessment of the physico-chemical properties of Moro Lake, Kwara State, Nigeria. African Journal of Applied Zoology and Environmental Biology, 7: 73-77 (2005).
- 45. Owojori, O.J., Asaolu, S.O. and Ofoezie, I.E. Schistosomiasis: water contact patterns and snail infection rates in Opa Reservoir and Research Farm Pond in Obafemi Awolowo University, Ile Ife, Nigeria.

Zoological International Journal of Research, 2: 323-33 (2006b).

- 46. Onyema, I.C. and Nwankwo, D.I. The epidemic assemblage of a polluted estuarine creek in Lagos, Nigeria. Poll. Res, **25(3):** 459 – 468 (2006).
- 47. Edokpayi, C.A. Variation in chemical constituents of a brackish water prawn habitat in Southern Nigeria. Acta SATECH. 2(1): 11-18 (2005).
- 48. Maqbool, A., Hayat. C.S., Tanveer, A., Salahuddin, M. and Arfan, A. Prevalence and Ecology of Lymnaea snails in Punjub. Iranian Journal of Veterinary Research, 8: 192-195 (2003).
- 49. Karimi, G.R., Derakhshanfar, M. and Paykari, H. Population density, trematodal infection and ecology of Lymnaea snails in Shadegan, Iran. Arch Razi Ins., 58: 125-129 (2004).
- 50. Eyo, J.E., Odoh, G.E. and Achife, A. Variations in the physico-chemical parameter of a natural Tropical Rainforest Lake. Bio-Research, 6(2): 371-374 (2008).
- 51. Nwosu, M.C., Nsofor, C.I. and Okeke J.J. Studies on the Ichthyofaunal Assemblages of some natural lakes in Anambra State, Nigeria. Natural and Applied Sciences Journal(www.naasjournal-ng.org.),10(2): (2009).
- 52. Canete, R., Yong, M., Sanchez, J., Wong, L. and Gutierrez, A. Population dynamics of intermediate snail hosts of Fasciola hepatica and some environmental factors in San Juan Martinez. Municipality, Cuba. Mem. Inst. Oswaldo Cruz, Rio de Janeiro, **99(3):** 257-262 (2004).

ISSN: 2320 - 7051